

PRECISION. SAFETY. MOTION.

GENERAL MEETING OF SHAREHOLDERS KENDRION N.V.

24 JUNE 2020



GENERAL MEETING OF SHAREHOLDERS

Agenda item 1

• Opening



GENERAL MEETING OF SHAREHOLDERS

Agenda item 2a

Report by the Executive Board on financial year 2019



PRECISION. SAFETY. MOTION.

JOEP VAN BEURDEN, CEO JEROEN HEMMEN, CFO

CAUTIONARY NOTE REGARDING FORWARD LOOKING STATEMENTS

Certain statements contained in this presentation constitute forward-looking statements. These statements may include, without limitation, statements concerning future results of operations, the Company's share of new and existing markets, general industry and macro-economic trends and the Company's performance relative thereto and statements preceded by, followed by or including the words "believes", "expects", "anticipates", "will", "may", "could", "should", "intends", "estimate", "plan", "goal", "target", "aim" or similar expressions. These forward-looking statements rely on a number of assumptions concerning future events and are subject to uncertainties and other factors, many of which are outside the Company's control that could cause actual results to differ materially from such statements.



AGENDA

1. Kendrion overview

2. COVID-19

- 3. Business review
- 4. Strategic and operational update

5. Summary

6. Q&A



1. Kendrion overview



OUR ORGANISATION





NEW BUSINESS UNITS

Markets that offer opportunity for profitable growth

AUTOMOTIVE

Innovative mobility solutions for passenger cars and commercial vehicles focused on drive systems, fluid control and smart actuation technologies

INDUSTRIAL BRAKES

Full-line provider of electromagnetic brakes, spring-applied brakes and clutches for industrial applications

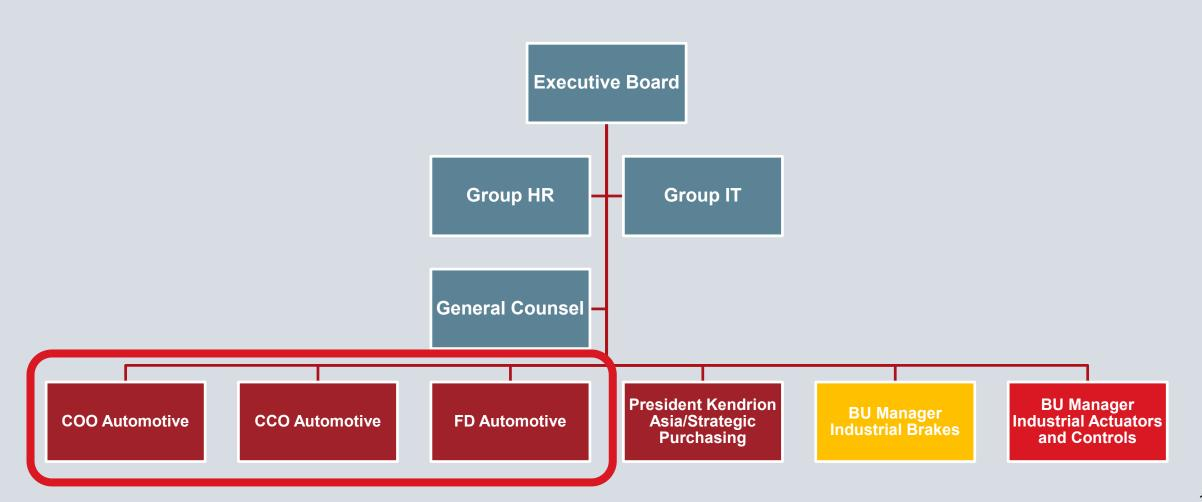
INDUSTRIAL ACTUATORS AND CONTROLS

Industrial automation, locking units and fluid control systems, customised solutions for switching, locking, holding and positioning based on electromagnetic technology



OUR ORGANISATION'S STRUCTURE

Management Team as of 1 January 2020





AGENDA

1. Kendrion overview

2. COVID-19

- 3. Business review
- 4. Strategic and operational update

5. Summary

6. Q&A



2. COVID-19

LEADERSHIP IN TIMES OF CRISIS

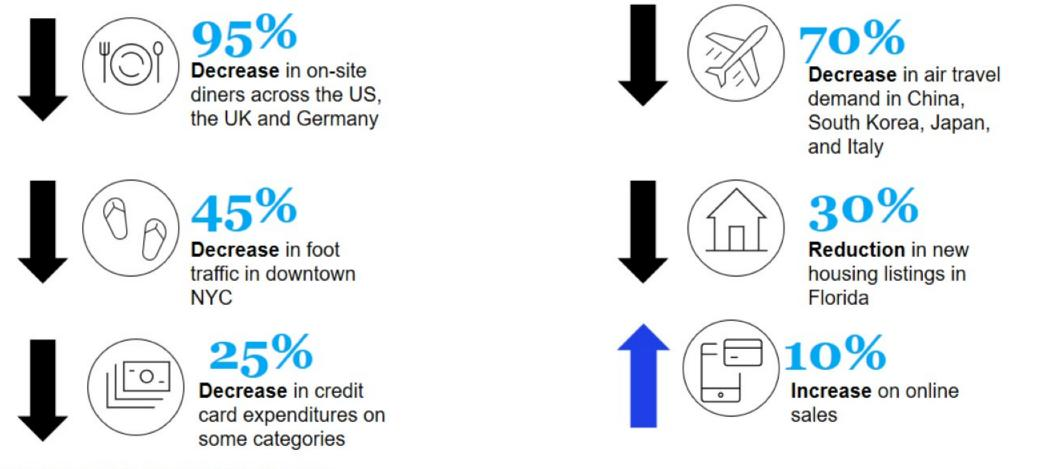
- Decisions, decisions!
- Be brave

KENDRION

- Unity of effort: we are all in the same boat
- Learn and correct if needed
- We stick to our values

Consumer spending is taking a hit around the world

SELECTED EXAMPLES



Preliminary insights, based on latest available weekly data - to be refreshed weekly

14

Scenarios for the Economic Impact of the COVID-19 Crisis

GDP Impact of COVID-19 Spread, Public Health Response, and Economic Policies

Virus Spread & Public Health Response

Effectiveness of the public health response in controlling the spread and human impact of COVID-19

Rapid and effective control of virus spread

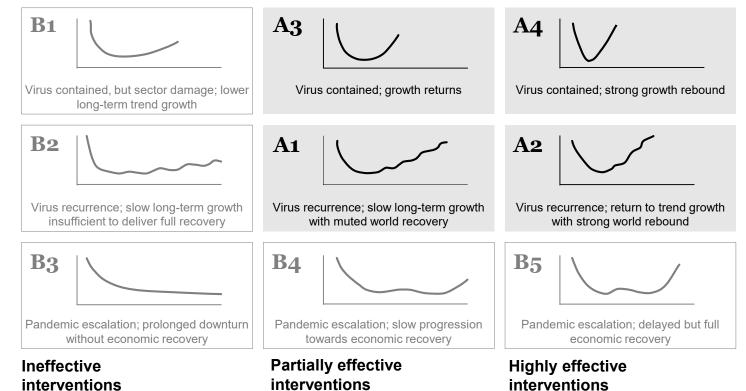
Strong public health response succeeds in controlling spread in each country within 2-3 months

Effective response, but (regional) virus recurrence

Initial response succeeds but is insufficient to prevent localized recurrences; local social distancing restrictions are periodically reintroduced

Broad failure of public health interventions

Public health response fails to control the spread of the virus for an extended period of time (e.g., until vaccines are available)



Self-reinforcing recession dynamics kick-in; widespread bankruptcies and credit defaults; potential banking crisis Policy responses partially offset economic damage; banking crisis is avoided; recovery levels muted Strong policy responses prevent structural damage; recovery to precrisis fundamentals and momentum

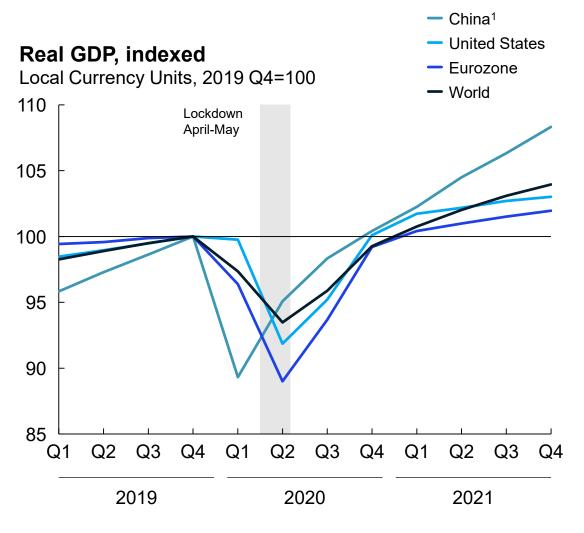
Knock-on Effects & Economic Policy Response

Speed and strength of recovery depends on whether policy moves can mitigate self-reinforcing recessionary dynamics (e.g., corporate defaults, credit crunch)

Updated April 20, 2020

Scenario A3: virus contained, growth returns

Large economies



1. Seasonally adjusted by Oxford Economics

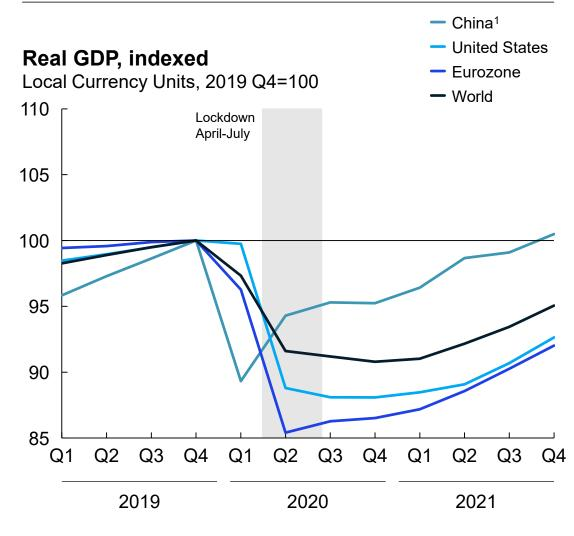
Source: McKinsey analysis, in partnership with Oxford Economics

	Real GDP Drop 2019Q4-2020Q2 % Change	2020 GDP Growth % Change	Return to Pre- Crisis Level Quarter (+/- 1Q)
China	-4.9%	-2.0%	2020 Q4
United States	-8.1%	-2.5%	2020 Q4
Eurozone	-11.0%	-5.2%	2021 Q1
World	-6.5%	-2.7%	2021 Q1

16

Scenario A1: virus recurrence, with muted recovery

Large economies



1. Seasonally adjusted by Oxford Economics

Real GDP Drop 2020 GDP **Return to Pre-**2019Q4-2020Q2 **Crisis Level** Growth % Change % Change Quarter (+/-1Q)China 2021 Q4 -5.7% -4.4% United 2023 Q1 -11.2% -8.1% States Eurozone -14.6% -11.1% 2023 Q3 World 2022 Q3 -8.4% -6.5%

17



KENDRION

COVID-19: PRIORITIES

- 1. Keep our employees and their families healthy and safe
- 2. Protect the job of everybody currently employed at Kendrion, in all parts of the world
- 3. Safeguard the Group's continuity so that when we come out of this, our prospects are better than ever

KENDRION

KEY ACTIONS

- 1. Kurzarbeit direct workers
- 2. Kurzarbeit indirect workers
- **3**. A voluntary reduction in salary of 15% by management including RvC
- 4. Minimal capital investment protecting current and future revenue
- 5. No use of consulting or other external services
- 6. Aggressive managing of inventory, both in terms of finished goods and parts
- 7. Chasing payments
- 8. Use of government measures to support business, including the delay of income tax, VAT and wage tax payments
- 9. No dividend payment



PRECISION. SAFETY. MOTION.

accontin Э **3. Business review**

FULL-YEAR RESULTS 2019

Normalised (in EUR million)	FY 2019	FY 2018	delta
Revenue	412.4	448.6	-8%
EBITDA	43.4	58.5	-26%
EBITA	19.4	35.4	-45%
Net profit	10.6	22.6	-53%
EBITDA as a % of revenue	10.5%	13.0%	
EBITA as a % of revenue	4.7%	7.9%	
Return on invested capital (12 months rolling)	7.1%	12.4%	
Normalised items (after tax)	2.7	8.8	

- 9% organic revenue decrease at constant rates of exchange
- EUR 6.1 million (5%) lower staff costs
- EUR 5.7 million adjusted one-off operating costs in FY 2019 (2018: EUR 8.8 million)
- EUR 5.0 million cost-saving program implemented in Q4
- Record free cash flow of EUR 25.5 million in 2019 (2018: EUR 10.5 million)
- Year-end solvency of 56.8% and leverage ratio of 0.8 (excluding IFRS 16)
- Net debt reduction of EUR 33.1 million to EUR 47.4 million, fueled by EUR 30.5 million net proceeds equity offering to partially fund acquisition of INTORQ

FIRST QUARTER RESULTS 2020

Normalised (in EUR million)	Q1 2020	Q1 2019	delta
Revenue	109,6	108,3	1%
EBITDA	13,7	12,7	8%
EBITA	7,3	6,7	9%
Net profit before amortisation	4,7	4,7	0%
EBITDA as a % of revenue	12,5%	11,8%	
EBITA as a % of revenue	6,7%	6,2%	
Return on invested capital (12 months rolling)	6,4%	10,4%	

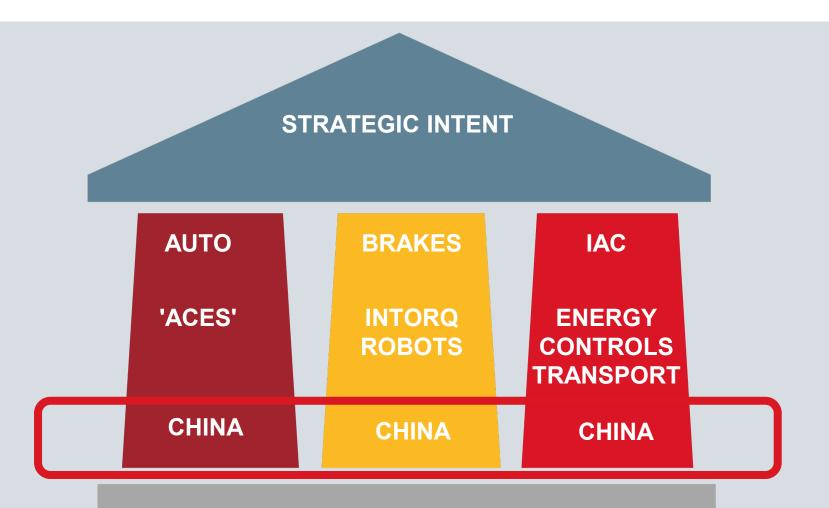
- 1% increase in revenue. Organic revenue (excluding INTORQ) decrease of 12%
- EUR 5 million structural cost savings implemented in Q4 2019 fully effective and an additional EUR 0.6 million savings implemented
- One-off costs of EUR 1.1 million for incurred related to the INTORQ acquisition and restructuring costs
- Net debt increase of EUR 84.4 million to EUR 131.8 million, caused by the acquisition of INTORQ (EUR 78 million) and negative free cash flow (EUR 6.4 million) due to seasonal effects on working capital
- Solvency of 44% at the end of the first quarter and leverage ratio of 2.3 (excluding IFRS16)
- Tight cost and cash management started end of March



4. Strategic and operational update

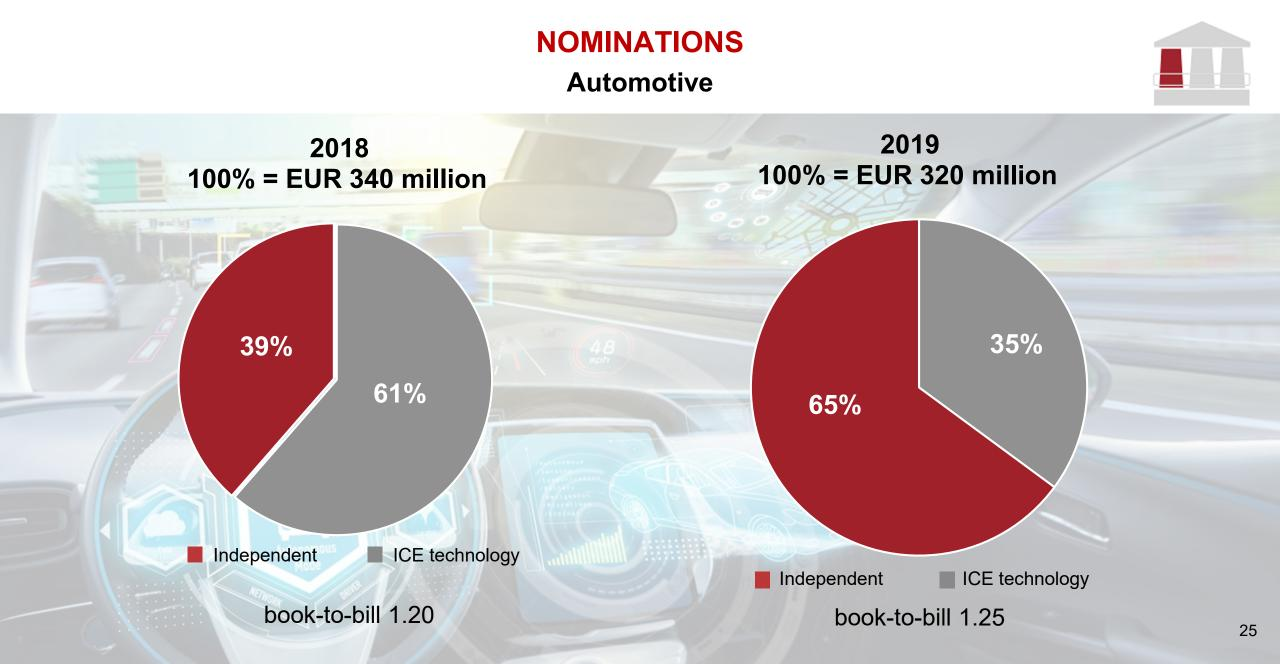


KENDRION STRATEGIC HOUSE



KENDRION GLOBAL ORGANISATION





LIGHTHOUSE PLATFORMS

Automotive

_	_			

Smart actuation	Combination of modular valve systems and electronic control units, aligned with future car computer architecture Development is proceeding as planned Nomination in OEM platform for battery cooling platform
AVAS sound system	 Supporting the legal sound requirements for electrical cars Our AVAS platforms integrate the latest generation of microcontrollers based on a new Kendrion software architecture First customers are testing our new 'sound creator tool', which enables customisation of our standard hardware platform by custom sound patterns
Clutch for hybrid off-highway vehicles	Convergence of mechanical electromagnetic clutches and software controlled actuation Several OEMs and Tier 1's are testing under mass production conditions
Active damping actuation platform	 Enabling customers to develop next generation of suspension systems On track delivering A and B samples several lead customers Continuous segment growth expected for the coming decade



INTORQ AT A GLANCE

Brakes



Key statistics

- 2018-2019 revenue: EUR 57 million (April year-end)
- Employees: ~300
- Units per year: ~1 million
- Global network: 63 sales partners in 49 countries

Application areas

- Geared & servomotors
- Electric forklifts
- Wind power
- Cranes & hoists
- Elevators & escalators

Presence

- Aerzen (HQ, Germany)
- Shanghai (China)
- Atlanta (USA)
- Pune (India)

Main products

Spring-applied brakes

Electromagnetic brakes and clutches







COMPELLING STRATEGIC RATIONALE Brakes



	 Substantial strengthening of our position in industrial brakes
	 Further expansion of our footprint in the Chinese growth market
Strong	 INTORQ's strength in spring-applied brake technology complementary to Kendrion's leading position in permanent magnet brake technology
strategic fit	 Geographical expansion: Europe, China, USA and India
	 Shared market segments include electric motors, wind power and elevators
	 Complimentary markets include geared motors, forklifts, cranes and hoists
Substantial	 Optimised operational efficiencies with integration of selected manufacturing sites, expected to result in substantial cost synergies
synergy potential	 Improved market position and product range with potential for cross-sell due to complementary customer base and market segments
Value creation	 Value creative transaction with double digit EPS accretion expected from year 1*



INDUSTRIAL ACTUATORS AND CONTROLS



ICS/IMS Combination of Industrial Control Systems and Industrial Magnetic Systems Effective as of 1 January 2020 Focus on profitability in four distinct verticals

Key market segments





COMMERCIAL TRACTION

China



Business review



- Year-on-year growth of 29% despite difficult market
- Successful ramp of park lock production for local key automotive car player
- Lifetime nominations 2019 significantly higher than size of business
- Permanent magnet brake project awarded for innovative bus brake system, first industrial brake application for automotive
- Strong growth from in permanent magnet brakes from wind power application
- Nomination pipeline to support substantial growth over the coming years
- Significant investment in quantity and quality of local team, local supply chain and production and quality assurance



PROGRESSING ON CSR



Target framework 2019-2023

- Completed the five-year CSR roadmap and started with implementation
- 2.5% absolute energy reduction in 2019
- 8.5% decrease in absolute CO₂ emission
- Established a health task force to further reduce illness rate from current level of 2.9%

Natural Capital	Social and Human Capital	Responsible Business Conduct
15% Relative reduction of energy consumption	Recurring annual improvement of health & safety figures number of accidents per 1,000 FTE, lost time injury rate per 1,000 FTE, group-wide illness rate	Maintain a responsible product portfolio Products that Keep you Safe, Products that Reduce Climate Impact and Products that Improve Health
15% Relative reduction of CO ₂ emission	The establishment of a Global Diversity Committee, responsible for advancing diversity	Sustainable sourcing Sourcing only from approved suppliers and conducting at least 25 implementation audits annually
	The implementation of a global company culture campaign	
Implementation of the waste management hierarchy in global waste management practices		Continuous improvement and strengthening of the Global Legal Compliance
in giobai waste management practices	Rewarding 10 community investment initiatives per year through Together@Kendrion	and Governance Framework to secure responsible business conduct





KENDRION

SUMMARY

- The effects of the COVID-19 corona virus on our business are severe
 - Automotive most affected
 - Industrial more stable
 - China 'back to normal'
- Kendrion has taken maximum measures with the objective to optimise and protect liquidity and cash flow
- The global economic outlook is highly uncertain and volatile for 2020 and beyond
- The long-term outlook is unchanged and remains good for both the Automotive Group and the Industrial activities



119

6. Questions & Answers



GENERAL MEETING OF SHAREHOLDERS

Agenda item 2b

Remuneration report Executive Board



119 **Questions & Answers**



Agenda item 3

2019 Financial statements







- Dividend
 - a. Dividend policy
 - **b.** Announcement net profit reservation for financial year 2019





- Discharge
 - a. Discharge of the members of the Executive Board
 - **b.** Discharge of the members of the Supervisory Board



119



- Remuneration policy
 - a. Adoption of the Executive Board remuneration policy
 - **b.** Adoption of the Supervisory Board remuneration policy





Agenda item 7

KENDRION

- Composition Supervisory Board
 - a. Reappointment of Mrs. M.J.G. Mestrom
 - **b.** Appointment of Mr. E.M. Doll
 - c. Announcement of vacancies arising





Agenda item 8

Amendments to the articles of association of Kendrion N.V.



119



- Authorisation to issue Kendrion N.V. shares and to restrict or exclude pre-emptive rights
 - a. Authorisation to issue Kendrion N.V. shares
 - **b.** Authorisation to restrict or exclude pre-emptive rights





Agenda item 10

Authorisation to repurchase Kendrion N.V. shares





Agenda item 11

Any other business





Agenda item 12

Closing

KENDRION

FANK YOU PRECISION. SAFETY. MOTION.